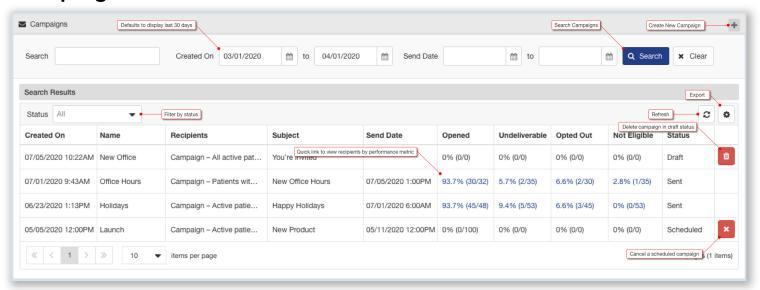
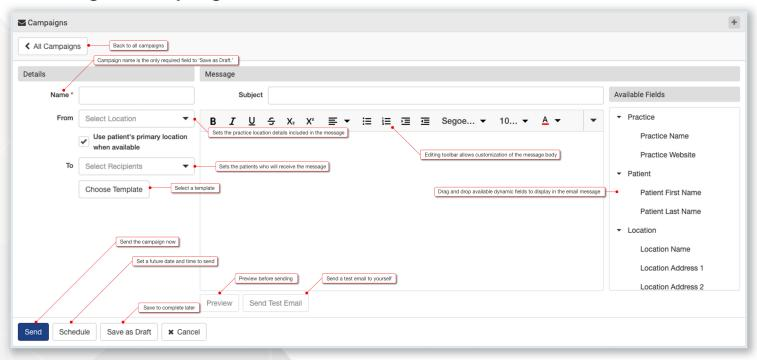
RevConnect Campaigns Quick Guide



Campaigns Dashboard



Creating a Campaign



The 'To' field (Recipients dropdown) is a list of all reports listed in Reports > Patients > Patient Search and Custom Reports.

Five default reports have been created by RevolutionEHR to both help in outreach and serve as a guide for the creation of others:

Campaign – All active patients

Campaign – Active patients with comprehensive exams

Campaign – Patients with active eyeglass Rx

Campaign – Patients with active CL Rx

Campaign – Patients with eyeglass orders totaling an amount

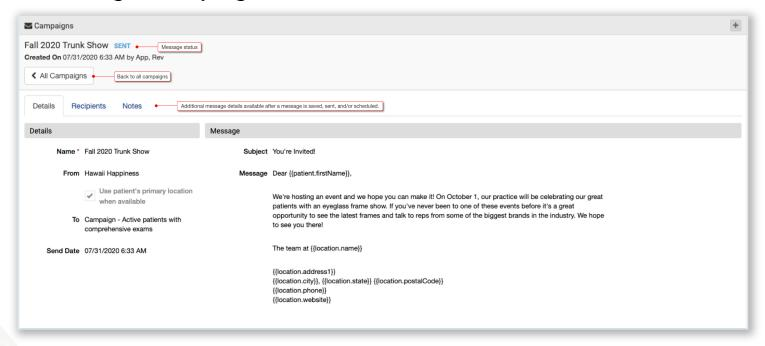
When a template is selected, the message section will populate with editing capabilities.

Four default templates have been created by RevolutionEHR to both help in common scenarios and serve as a guide for the creation of others:

New Product Office Hours Event Invitation Holiday Message



Reviewing a Campaign



Reviewing Campaign Recipients

View message status for each recipient after an email campaign has been sent.

